# **CASTLE GLO**

**SEED**DESIGN

### www.SeedDesignUSA.com





Staying steadfast with Seed Designs "Castle series" signature concrete finish, the Castle GLO pendant and table lamp is the newest addition to the ever-so popular Castle collection. The silky smooth texture of the glass sphere paired with the organic nature of the concrete act in concert with one another, demonstrating a minimalist yet bold statement. With a fluid silhouette the table lamp version is available in one size, and utilizes an On/Off Switch located on the Textile Cord, while the pendant version is available in two sizes permitting the user an opportunity to mix & match.

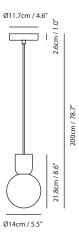
Rustic yet in-trend, from a modern farmhouses to urban studios, the Castle GLO integrates seamlessly into various interior environments. Perfectly curated and impeccably crafted, allow the GLO to simply glow all day long with a cool effortless vibe.

By Dou, Ye Cin 都業勤





concrete gray + matt opal





Bracket A32 <u>11.4cm / 4.5"</u> 0 • ① ①

4cm / 0.9"

### CASTLE GLO Pendant M

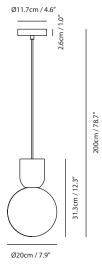
Model SG-140CP


Material concrete, mouth-blown glass

Light Source G9 1 x 4W LED 2700K CRI90

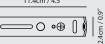
**Weight** 1.2kg / 2.6lb

Color
Concrete gray + matt opal





Bracket A32



## CASTLE GLO Pendant L

Model SG-200CP

Material concrete, mouth-blown glass

**Light Source** G9 1 x 4W LED 2700K CRI90

**Weight** 2.2kg / 4.8lb

Color
Concrete gray + matt opal

© 2023 SEED LIGHTING DESIGN CO., LTD

## **CASTLE GLO**

## **SEED**DESIGN

#### www.SeedDesignUSA.com





Staying steadfast with Seed Designs "Castle series" signature concrete finish, the Castle GLO pendant and table lamp is the newest addition to the ever-so popular Castle collection. The silky smooth texture of the glass sphere paired with the organic nature of the concrete act in concert with one another, demonstrating a minimalist yet bold statement. With a fluid silhouette the table lamp version is available in one size, and utilizes an On/Off Switch located on the Textile Cord, while the pendant version is available in two sizes permitting the user an opportunity to mix & match.

Rustic yet in-trend, from a modern farmhouses to urban studios, the Castle GLO integrates seamlessly into various interior environments. Perfectly curated and impeccably crafted, allow the GLO to simply glow all day long with a cool effortless vibe.

By Dou, Ye Cin 都業勤





concrete gray + matt opal

31.3cm / 12.3"



Ø10cm / 3.9"

**CASTLE GLO Table** 

**Model** SG-200DC

Material concrete, mouth-blown glass

**Light Source** G9 1 x 4W LED 2700K CRI90

Feature In-line on / off switch

**Weight** 2.0kg / 4.4lb

**Cord** 200cm / 78.7"

Color

Concrete gray + matt opal

© 2023 SEED LIGHTING DESIGN CO., LTD